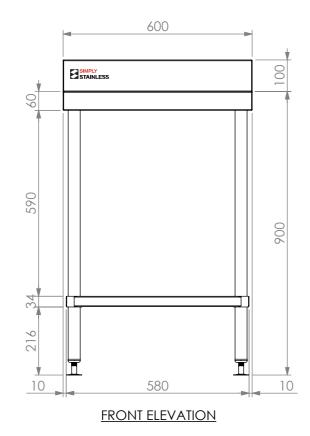
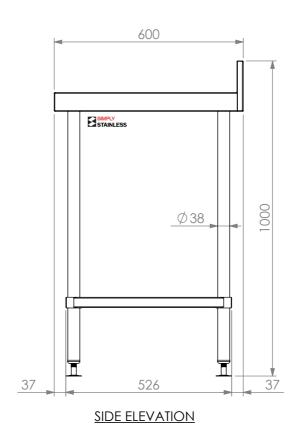
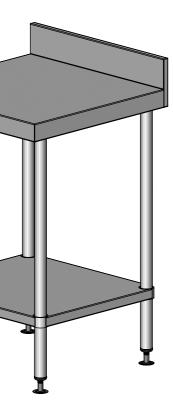


<u>Plan</u>











SCALE : 1:15

## CONSTRUCTION NOTES :

- 1. TOPS MADE FROM 1.2mm STAINLESS STEEL.
- 2. CORE MADE FROM 3.0mm ZINC ANNEAL.
- 3. FRAME MADE FROM Ø38mm STAINLESS STEEL TUBE
- 4. UNDERSHELF MADE FROM 1.2mm STAINLESS STEEL WITH STAINLESS STEEL SUPPORTS.
- 5. FEET ARE ADJUSTABLE STAINLESS STEEL DISC SHAPED FEET.