# **Sinks & Basins**



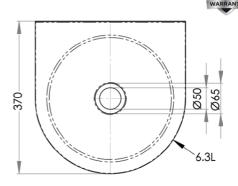
## **Round Hand Basin**

#### **HBR**

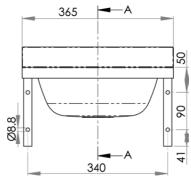
- 6.3 litre capacity
- Constructed from 1mm 304 grade stainless steel
- 300mm bowl diameter
- 50mm splashback
- 40mm outlet Suits PW40 & SSBW-40
- Comes complete with wall brackets
- Left or right tap holes on request
- Taphole position and size to be indicated when ordering



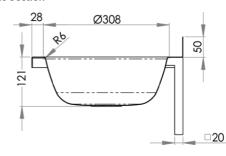
## Top



#### Front



### **Cross Section**





Use optional SAFETEE-STRIP for no sharp edges